# **Workday for Instructors**

**Support & training options for faculty in Arts** 

Raveena Mahal, Amanda Coccimiglio, Lauren Cheal Arts Service Centre Student (ASC Student)



#### **Agenda**


- Hello + Introductions
- Meet Arts Service Centre Student (ASC Student)
- Workday training for faculty overview
- Workday Teaching App Demo
- How to get support with Workday
- 20+ minutes for Q+A

## **Meet ASC Student**



#### **Meet the Panelists**

- Lauren Cheal
   Communications Manager
- Raveena Mahal
   Subject Matter Expert
- Amanda Coccimiglio
   Business Analyst



#### What is ASC Student?

- Arts Service Centre Student (ASC Student)
- Unique team at UBC, formed by Arts Leadership to support our Faculty.
- Distinct team from IRP Student
- 11 Arts employees who work to support faculty, staff, and students with Workday and related programs.



# **Workday Training for Faculty**



#### **Workday Tasks for Faculty**

- Add and Access the Teaching App
- View a Teaching Schedule
- Access Class Rosters
- Find Course Sections
- Email Students Registered in your Courses
- Upload Final Grades
- Make Grade Changes
- Delegate Grade Approvals



#### **IRP Student - Grades Demonstration and Q&A**

Email invitations sent to all active faculty

- Subject line from August 23 email:
   "Arts Faculty: Mark Your Calendar for Workday Training Sessions"
- If you haven't received this email, please see us after this session

IRP Student Session Date	Time
Tuesday, September 10	10:00AM-11:00AM
Thursday, September 12	1:00PM-2:00PM
Thursday, September 26	10:00AM-11:00AM

## **ASC Student Zoom Office Hours for Faculty Training**

- Drop-in sessions run by the ASC
   Student team on Tuesdays and
   Thursdays starting September 17th
- Invitation can be found in the same email from August 23.

ASC Student Office Hours	Time
Tuesdays	2:30PM-3:30PM
Thursdays	11:00AM-12:00PM

#### **ASC Student Website - Resources for Faculty**

- Visit our website: asc-student.air.arts.ubc.ca
- How-to guides for all faculty tasks, including:
  - Text-based instructions
  - Step-by-step visual guides

#### **How to Guides for Arts Faculty**

How to Add and Access the Teaching App

Instructions for adding the Teaching app to your user profile and for accessing the Teaching app once it has been added.

Step-by-step guide to adding the app →

#### How to View a Teaching Schedule

Step-by-step instructions for how view your teaching schedule and export it as a .pdf or Excel file in Workday.

How to view your teaching schedule →

#### How to Access Class Rosters

Guides to the two ways to accessing class rosters—through the Teaching app in Workday, or through the Final Grade Submission Tool

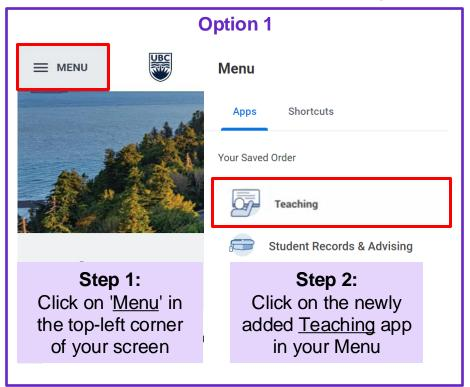
Guides to accessing class rosters →

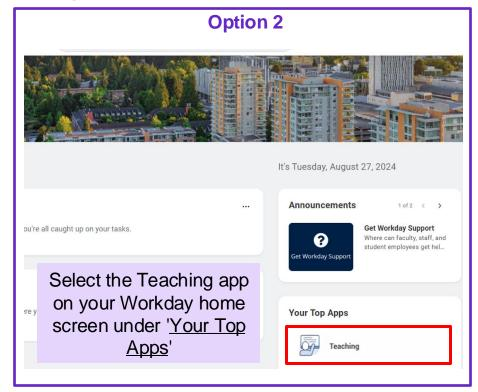
#### How to Find Course Sections

Detailed information for finding course sections in Workday, including specific search terms to use and which check boxes to click.

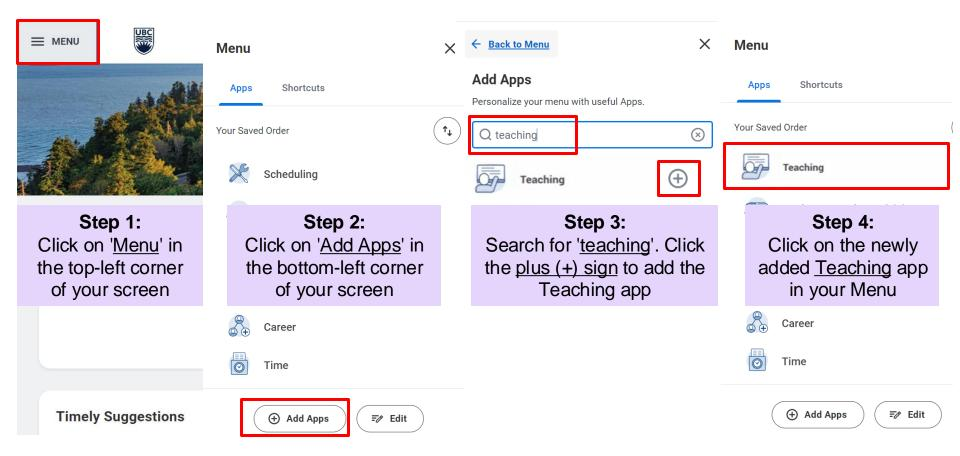
How to find course sections →

# Access the Workday Teaching App www.myworkday.ubc.ca



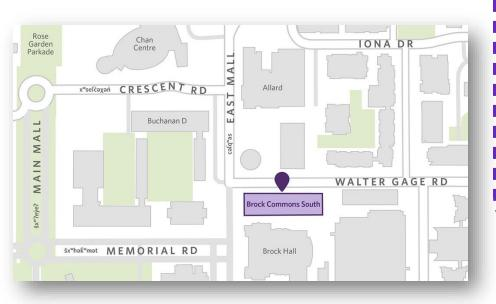


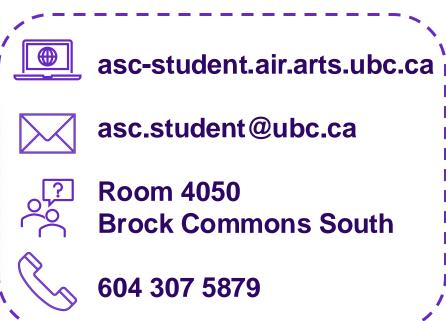
## **Add the Workday Teaching App**



#### **Get Help with Workday**

We're Open
Monday to Friday
8:30AM to 4:30PM





#### Q+A

Thank you for listening!

All questions welcome (now or after the session)

• Email us any time at asc.student@ubc.ca.



